

Weidmüller **₹** 

**Enclosures and Cable Glands Solutions for hazardous areas Holger Lafond** 



## **Enclosure & Cable Glands Portfolio Hazardous Areas**





#### **Overview – Enclosures & Cable Glands**

#### **Stainless Steel Enclosures**



#### **Aluminium Enclosures**



**Plastic Enclosures** 



#### **Cable Glands**



#### **Technical Requirements**



### Application Specific Solutions



#### **Production**





### **Stainless Steel Enclosures**



### **Stainless Steel Enclosure range**

#### KLIPPON® TB MH



#### KLIPPON® TB QL



#### KLIPPON® TB FS



#### KLIPPON® STB





### **New Klippon® Product Family Description Explained:**

#### KTBMH 98 74 20 S4 E 4 Number of gland plates: 0, 1, 2, 3 or 4 Surface: E: electropolished P: painted Material: S4: 1.4404 (V4A) S2: 1.4301 (V2A) min.: 13 Depth (cm): max.: 30 Width (cm): min.: 15 max.: 74 min.: 22 Height (cm): max.: 98 MH: Multi Hinge **Basic Range:** QL: Quarter lock FS: Fixing Screw **Product Name:** TB (Terminal Box) **Brand Name:** Klippon®

# Stainless Steel Enclosures Klippon® TB





### Klippon® TB – Stainless steel enclosure range

	⟨ <b>E</b> x⟩	
Technical Data	Klippon® TB MH	
Material	Stainless Steel 1.4404 (316L) 1,50 mm	
Surface	elektropolished	
Lid fixing	via hinges and M6 hex-head screws with slot	
	with padlock facility	
Lid opening	Fully removable lid without tool, mountable left and right	
	side hand, lid opening: 130°	
Dimensions		
H x W x D (min.) mm	229 x 152 x 133	
H x W x D (max.) mm	987 x 740 x 200	
Gland plates	0,1,2,3,4	
Gasket material	Silicone	
Temperature range	-60° till + 135 °C	
Impact resistance	10 J Industry applications	
	7 J ATEX applications	
IP -Class	IP 66, <b>IP 67</b>	
NEMA protection class	Nema 3, Nema 4x, Nema 12	
Approvals	ATEX, IECEx, GOST Ex, cULus, German Lloyd,	
Enclosures & Cable Glands	Russian Maritime Register, CCOE	



Stainless Steel 1.4404 (316L) 1,50 mm

elektropolished

Quarter lock with slot insert (other inserts available upon request)

Fully removable lid, lid opening: 130°

229 x 152 x 133

987 x 740 x 200

0,1,2,3,4

Silicone

-60° till +135 °C

10 J Industry applications

7 J ATEX applications

IP 66

Nema 3, Nema 4x, Nema 12

ATEX, IECEx, GOST, Ex, cULus, German

Lloyd, Russian Maritime Register





### Klippon® TB – Stainless steel enclosure range

	(Ex)	
Technical Data	Klippon® TB FS	
Material	Stainless Steel 1.4404 (316L) 1,50 mm	
Surface	elektropolished	
Lid fixing	M6 hex-head screws with slot => no hinges!	
Lid opening	Fully removable lid without tool	
Dimensions		
H x W x D (min.) mm	229 x 152 x 133	
H x W x D (max.) mm	987 x 740 x 200	
Gland plates	0,1,2,3,4	
Gasket material	Silicone	
Temperature range	-60 till + 135 °C	
Impact resistance	10 J Industry applications	
	7 J ATEX applications	
IP -Class	IP 66, <b>IP 67</b>	
NEMA protection class	Nema 3, Nema 4x, Nema 12	
Approvals	ATEX, IECEx, GOST Ex, cULus, German Lloyd,	
Enclosures & Cable Glands	Russian Maritime Register, CCOE	



### **Features Benefits** • More choice which ensures Weidmüller • Extensive range of enclosures, with 12 standard sizes, in 2 standard depths. enclosures meets application needs **International Approvals** The latest standards and approvals required primarily by the process and petrochemical industries.




#### **Features**

- 316L (1.4404) Stainless Steel
   Construction all components
- Electro polished Finish (offered as standard)

#### **Benefits**

 Resistant to corrosion especially suited to salt air environments.





### **Features Benefits** • The Klippon® TB enclosure range has Impact Resistant in accordance with: been tested and protects contents EN62208 (empty enclosure standard) against an impact of up to 10 joules 10 Joules (note: 7 joules for 0 gland plate versions). in accordance with: EN60079 (ATEX/IEC Ex) 7 Joules

#### **Features**

- Enhanced Gland Plate fixing
  - IGB has same appearance and material of enclosure
  - IGB thread provides more stability



#### **Benefits**

- Securely welded IGB ensures optimum product stability and performance
- Welded IGB is fitted <u>without</u> any additional sealing material reducing influence of
  - Mechanical Impact
  - Torque
  - Vibration
- Symmetrical pressure to the gasket is achieved with limited pressure to the IGB positions



### Features Benefits


Internal – External Earth Stud



- Brass as standard
- Stainless steel (option)
- Internal External brass earth studs are equipped with a sealing mechanism and are keyed to prevent rotation.
- If the earth stud is damaged in the field it is a self seal unit which can be simply replaced.

#### Features Benefits

Lid Fixing Options – M6 Screws



- The new Klippon® TB is supplied with standard M6 door fixing bolts, Hexagon Head with 10mm slot width.
- Provides a reliable locking mechanism.
- Captive element ensures against accidental loss of lid screws



### Features Benefits

Automated Welding Corner



 TIG welding ensures a seamless weld and not only ensures product performance, but also optimizes the visual appearance of the new Klippon® TB range



### Features

• Removable Gland Plates



 The new Klippon® TB range is designed for offer with either 1,2,3 or 4 gland plates

**Benefits** 



#### **Features**

Benefits

- Silicon gasket fitted as standard
- Improved gasket compression set
- Symmetrical sealing around the enclosure
- Gland gasket is 5mm (previously 3mm).



- Silicon Gaskets offer far greater temperature ranges:
- Empty Enclosure (-60°C to + 135°C) (IP66) (-60°C to + 105°C) (IP67)
- Assembled Enclosure

T4 (-60°C to + 55°C) (IP66/67) T5 (-60°C to + 55°C) (IP66/67)

T6 (-60 $^{\circ}$ C to + 40 $^{\circ}$ C) (IP66/67)



#### **Features**

- Multi-Hinge Functionality
   Klippon® TB MH version only:
  - Change door fixing position
  - Designed to ensure minimum pressure to gasket



#### **Benefits**

- Hinge is hidden (similar to NEXT range)
- Hinge is designed to allow end user to change door position (left or right hand side)
- Hinge design incorporates additional protection for the overall gasket performance and resulting compression control functionality (also whilst in storage)

#### Features

 Internal Rail Mounting Studs / "Stand off" Pillars



 These are in position to allow the maximum length of rail to be fitted to the enclosure, whilst offering easy access for tooling.

**Benefits** 

#### **Features**

#### **Benefits**

Rain Gutter




 The new Klippon® TB range comes with this feature as standard, ensuring that any residual water laying around the door entry has no access to the internal workings of the enclosure when door is opened.



#### Features Benefits

Door Internal Earth Stud



 In order to conform with requirements of the latest approvals, a secondary earth stud is fitted to the inside lid, as standard.

#### **Features**

 Locking Padlock Facility (Klippon® TB MH version only)







#### **Benefits**

- Fitted as standard mimicking the industry leading locking clasp of our original TB enclosure range, allowing the enclosure to be secured on site by means of padlock
- Padlock facility is flexible. Can be fitted to either side or removed completely.
- Padlock is available as a standard accessory (P/N: 9056800000)

#### Features

Mounting Feet



 The new Klippon® TB comes with 2 slotted and 2 circular mounting feet, fitted as standard. Thus allowing fast, simple, easy and solid installation.

**Benefits** 

 The footprint is the same as previous Klippon® TB versions and means simple old-to-new replacement sales are achievable



#### Features

 Door Locking Mechanisms outside of the ingress path



 Whilst opening or closing the enclosure, no moisture or dust can penetrate the inside areas due to the operation of the locking mechanism thus ensuring IP66/67 protection.

**Benefits** 

 Gasket Compression is Controlled (in line with manufacturers recommendations)



### **Features Benefits** A range of spacers are available in10mm, Spacers 15mm, 20mm and 30mm as accessories Available in Stainless Steel (304) and Mild Mounting Plates Steel zinc finish **Gland Plates** Replacement gland plates will be available to order on request



Features	Benefits
<ul> <li>Sizes</li> <li>Min 229 x 152 x 133</li> <li>Max 914 x 610 x 300</li> </ul>	<ul> <li>Bespoke sizes are available -         this means that any size requested         between the smallest and largest         standard versions can normally be         produced – this may be subject to         minimum order quantities and if covered         by any required product approvals</li> </ul>
• Landscape versions	<ul> <li>We have had requests for "landscape" design versions. These can normally be offered as part of our flexible supply process</li> </ul>



Features	Benefits
Zero Gland Plates	<ul> <li>One major advantage of the production is the ability to offer enclosures with holes "pre-punched" into the enclosure at time manufacture.</li> </ul>
	<ul> <li>This has potential benefits of time and cost especially for project requests and in support of our AS business needs.</li> </ul>
<ul> <li>Special Colours</li> <li>Subject to target price &amp; qty</li> </ul>	<ul> <li>As long as there is a RAL code and a powder coat colour available, it is possible to offer almost any colour demanded</li> </ul>
	<ul> <li>This may be subject to a minimum order quantity</li> </ul>



#### Features Benefits

• Label Holders - Identification Tag Labels







Document Holders - Drawing Pockets



- Offered either:
  - Factory fitted
  - As standard accessory

 Document holders will be available on request as a factory fitted option




### Features Benefits

Door Stay



- Available as factory options and ensures lid stability in harsh weather conditions.
- Maybe subject to MOQ.

Rain Hood





 Further protection for enclosure against harsh weather conditions.
 Factory option, maybe subject to MOQ

### Klippon® STB





### Klippon® STB – Small steel enclosure range

Technical Data	Stainless Steel Ex	
Material	Stainless Steel 1.4404 (316L) 1,50 mm	
Surface	elektropolished, polished sheet	
Lid opening	Fully removable lid with 4 x M5 Bolts	
Dimensions		
H x W x D (min.) mm	120x120x80	
H x W x D (max.) mm	250x400x130	
Gasket material	Silicone	
Temperature range	-60°C bis 100°C (120°C on request)	
Impact resistance	7 J ATEX applications	
IP – class	IP 66	
Approvals	ATEX, GOST, cULus, German Lloyd, Lloyd Register, Russian Maritime Register	

#### **Sheet steel**

Sheet steel painted

1.0330 1,50 mm

painted RAL 7032

Fully removable lid with 4 x M5 Bolts

120x120x80

250x400x130

Silicone

-60°C bis 120

10 J Industry applications

IP 66



### Features Benefits

- 316L (1.4404) Stainless Steel Construction
  - Mechanical Polished Sheet Finish
  - Electro-polished Finish
     Note: The logo information will not be laser engraved onto the electro-polish finished versions, but instead will be replaced with a Weidmüller logo foil label

- Suitable for outdoor use
- Corrosion Resistance especially suited to salt air environments.
- Allows us to supply against specifications demanding electropolish finish as required

Enclosures & Cable Glands Page 33



#### Features Benefits

ATEX to EN60079-7



Stainless Steel

 Approved for use with Hazardous Areas (ATEX) applications



**Versions Only** 



Features	Benefits
<ul><li>Impact Resistant</li><li>10J (Industrial)</li><li>7J (ATEX)</li></ul>	<ul> <li>The new Klippon® STB enclosure range protects against an impact of either 7 or 10 joules.</li> </ul>
International Approvals	<ul> <li>International approvals for the Power Generation, Distribution and Transmission markets. Standards and approvals also required by the Oil &amp; Gas, Chemical, Water and Transportation industries.</li> </ul>
Eight standard enclosure sizes	<ul> <li>Offering a wide range of product sizes which ensures Weidmüller enclosures meet our customers needs for all applications.</li> </ul>



#### Features Benefits

Silicone Gasket fitted as standard



Gasket Compression Control

- Silicone Gaskets offers far greater temperature ranges (Tamp. -50°C to + 120°C) allowing standard enclosures to be used in a wide range of application demanding operation within extreme temperature conditions
- Gasket compression control ensures
   IP performance is not compromised

#### Features Benefits

• C - Profil + M5 SNFS



- C Profile (1.4301, 304) (TAS 20) + M5 sliding fixing nuts included as standard.
- Enhanced standard product offer that includes the necessary accessories to allow the user to fit the rail (user friendly)



#### Features Benefits

Internal Lid Earth Stud



- The Klippon® STB comes with a secondary earth stud, fitted to the lid as standard. Ensuring safe installation and maintenance.
- Allows earthing of hazardous potential of the removable lid – in line with the latest requirements of the industrial or ATEX standards



#### Features Benefits

 Mounting Feet pre-fitted and emulate the fixing centre's from existing range



- The New Klippon® STB comes with 2 or 4 mounting feet, fitted as standard
- Vibration and shock proofed -IEC 61373 Cat 1b (same as RIA 20)
- Allows end user to field replace old version with new. No change to the fixing centre dimension



# Features Benefits

Branding



- Laser marking
- Removes label from the bill of material and also removes this from the assembly process – makes logo a permanent feature on the enclosure
- Mechanical Polished Sheet version only.
- Foil brand label is fitted to electropolished and painted sheet steel versions



# Klippon® STB – Approvals (Stainless Steel Versions)

#### **Empty Enclosures Standard**

 Enclosures have been tested for compliance against the requirements of EN 62208

#### ATEX / IECEx

- Empty Enclosures:
  - ATEX / IECEx Certification: IBExU 07ATEX1147 U / IECEx IBE09.0018U
  - ATEX / IECEx Marking: □ II 2 G Ex e II C Gb, □ II 2 D Ex tb IIIC Db IP66
- Approvals for Control and Distribution Box:
  - ATEX / IECEx Certification: IBExU 07ATEX1148 / IECEx IBE09.0019 \*
  - ATEX / IECEx Marking:
     ⑤ II 2 G Ex e IIC Gb Tx, ⑤ II 2 D Ex tb IIIC Db IP6x Txxxx °C
     ⑥ I II 1 G Ex ia IIC Ga Tx, ⑥ II 1 D Ex tb IIIC Db IP6x Txxx°C
     ⑥ II 2 G Ex e IIC Gb Tx, ⑥ II 2 D Ex tb IIIC Db IP6x Txxx°C

#### **cULus Approval – NEMA 4/4X (ordinary location)**

- Klippon STB 1 and 1.1: UL 508 / CSA C22.2 No 14 (E197061)
- Klippon STB 2...6: UL 50; UL 50e / CSA 22.2 No 94 (E256877)

#### Lloyds Register - 08/20032

Germanischer Lloyd - 5935808 HH

GOST - 7550834













# Aluminium Enclosures





# Klippon® K – Aluminium enclosure range

Technical Data	Ex Enclosure (Ex)	Standard Enclosure
Material	High quality aluminium alloy (Al-Si12)	High quality aluminium alloy (Al-Si12)
Surface	untreated and smooth	untreated and smooth or silver-grey textured - similar to RAL7001
Lid fixing	Captive Torx 20 / slotted stainless steel screws	Captive Torx 20 / slotted stainless steel screws
Dimensions		ald
H x W x D (min.) mm	45 x 50 x 30	45 x 50 x 30
H x W x D (max.) mm	230 x 280 x 111	230 x 280 x 111
Gasket material	Silicone	Chloroprene / Silicone
Temperature range	-60 till + 135 °C	45 x 50 x 30 230 x 280 x 111 Chloroprene / Silicone -60 till +135 °C
Impact resistance	7 J ATEX applications	10 J Industry applications
IP –class	IP 66, IP 67	IP 66, IP67, IP68
Approvals	ATEX, GOST Ex, Russian Maritime Register,	cULus, GOST, Russian Maritime Register,
	German Lloyd	German Lloyd

Enclosures & Cable Glands Page 43

#### Features

Torx Slotted Screws
 The lids are secured with captive Torx slotted screws made of stainless steel.



 The standardised Torx slotted screw head permits operation of the enclosure by using only one tool

**Benefits** 

 For assembly, we recommend the use of our Torx TH20 screwdriver (9009160000). The lid screws are tightened to a torque of 2.5 Nm.





#### Features

Closed moulded sealing

The enclosures are equipped as standard with a moulded sealing made from either silicone or chloroprene and adapted to the contour of the enclosure.

 Securely filled seals ensure increased impermeability of each enclosure. The sealing guarantees IP protection from IP66 up to IP68.

**Benefits** 



# Features Benefits

External earth bolts



Enclosure with Heli-coil inserts



 Klippon® K Ex enclosures are designed for hazardous area applications equipped as standard with an M4 earth bolt made of stainless steel.

 Enclosures are also available on request with Helicoils already inserted in the thread. They can be used in aggressive environments to protect against corrosion.

# Klippon® K – Accessories

#### **Features**

#### **Benefits**

Mounting Plates



Mounting feet



 Mounting plates for the installation of terminal rails or block terminals are available as option.

 The enclosure can be fastened directly via the pre-punched fixing holes provided on the rear side of the enclosure. Alternatively, it is possible to secure the enclosure from the outside by means of mounting lugs

Plastic Enclosures glasfiber reinforst Polyester



# Plastic enclosure ranges

# Klippon® POK







- Technical Data Klippon® POK
- Technical Data TBF
- Technical Data FPC & MPC
- Key Features & Benefits
- Application Examples



# Klippon® POK – Polyester enclosure range

Technical Data	Ex Enclosures (Ex)	Standard Enclosures
Material	Glass fibre-reinforced polyester to DIN 16913 with added graphite	Glass fibre-reinforced polyester to DIN 16913
Surface	black, similar to RAL 9011	grey, similar to RAL7001
Lid fixing	with 4 stainless steel screws	with 4 stainless steel screws
Dimensions		
H x W x D (min.) mm	75 x 80 x 55	75 x 80 x 55
H x W x D (max.) mm	250 x 400 x 160	250 x 400 x 160
Gasket material	Silicone	75 x 80 x 55 250 x 400 x 160 Chloroprene + polyurethane -40°C to +90°C 7J
Temperature range	-55°C to +100°C	-40°C to +90°C
Impact resistance	7J	7J <b>(100)</b>
IP – class	IP 66	IP 66
Flammability	UL94 V0	UL94 V0
Toxicity	halogen & cadmium-free	halogen & cadmium-free
Approvals	ATEX, GOST Ex, GOST, Russian Maritime Register	GOST, cULus, Lloyds Register,
		Russian Maritime Register

# **Plastic Enclosures – Key Features and Benefits**

#### Features Benefits

 Robust and impact resistant



 The plastic enclosures are extremely tough and impact resistant to 7 J thanks to the glass-fibre reinforced content



#### **Cable Glands & Accessories**



#### **Cable Glands**

#### **Ex Cable Glands**



- Ex e Brass Cable Glands
- Klippon® Cable Glands
- Selection Guide
- Cross Reference Guide
- Promotional Material
- Ex e, i Plastic Cable Glands

#### **Standard Cable Glands**



- Plastic Cable Glands
- Brass Cable Glands
- Stainless Steel Cable Glands

#### **Cabtite**®



- Cabtite KEL
- Cabtite KZL
- Cabtite KVT

#### **Accessories**




- Adaptors
- Stopping Plugs
- Compensating Elements
- Other Accessories



# Klippon® Cable Glands – Market Communication

- Product brochure
  - Part Number German Version: 1237770000
  - Part Number English Version: 1237780000
- Sample Case with one sample per gland type
  - Part Number: 1241770000
- Online Catalogue
- Enclosure Catalogue No. 5
  - Part Number English Version: 1274520000
  - Part Number German Version: 1274510000





# **Technical Requirements**

# Weidmüller **₹**

# Protection class

<sup>IP 66,</sup> IP 67, IP 68

#### Impact resistance

**7,10 Joule** 

# Surface

electro-polished, powder coated, painted, mirror-polished, painted,

# Material

Stainless-steel, Sheet-steel Aluminium, Polyester



Ignition protection types,
ATEX directives,
Equipment protection levels, Zones

# Temperature

Ambient temperature, Temperature Classes

# Approvals

ATEX, IECEX,
cULus, Gost Ex,
Lloyd Register,
Russ. Maritime Register, etc.

Quality Proof

Laboratory tests
according to
according to
DIN EN 62208 and
DIN EN 62208 and

**Enclosures & Cable Glands** 



**Quality Proof** 

# **Quality Proof**

- Technical requirements are tested in the Weidmüller laboratory
  - According to EN 62208 empty enclosure standard:
    - 1. Static load
    - 2. Axial loads of metal inserts
    - 3. Degree of protection against dust and water (IP rate)
    - 4. Degree of protection against mechanical impacts (IK code)
    - 5. Proof of continuity of PE circuit
    - 6. Salt spray corrosion test
    - 7. Durability of markings
  - According to IEC 60079-0 Ex tests
    - Long term thermal test (Thermal stability, cold stability)
  - Additional tests:
    - Torque test
    - Computer thomography (CT)
    - Vibration and shock test
    - Light resistance test (sun test)
    - Flammability test
    - Surface analysis







**International Approvals** 

# International approvals

- Weidmüller's products and services meet our own strict standards as well as international quality and safety standards.
- Enclosures are tailored to harsh, fluctuating conditions for demanding industries and certified in compliance with international standards and comply with the latest ATEX and IECEx directives concerning areas requiring explosion protection.
- Additional approvals for use in standard industrial applications (UL, cULus, GOST, GOST Ex, Germanischer Lloyd, Lloyds Register and Russian Maritime Register)
- Weidmüller products and technology are used in:
  - Electrical distribution systems
  - Control/monitoring systems
  - Boiler and turbine monitoring systems
  - Fuel management control,
  - Combustion control
  - Monitoring and distribution systems





**Application Specific Solutions** 

### Weidmüller **₹**

# **Complementary Product Portfolio**



Heavy-duty connectors can be attached to the sides of the enclosures. They may be used when you require machine and facility assemblies that are reliable, simple and quick. The connector housing is made of die-cast aluminium and offers excellent protection against dirt, moisture and mechanical loads.



Weidmüller offers a comprehensive line of **terminal blocks** with a wide variety of wire connection methods. They have been tested and certified for use in standard industrial applications as well as areas requiring explosion protection.



Weidmüller offers many **cable entry systems** as supplement of the enclosures including cable glands, stopping plugs, breathers, adaptors and the other accessories (lock nuts, sealing rings, IP washer)..





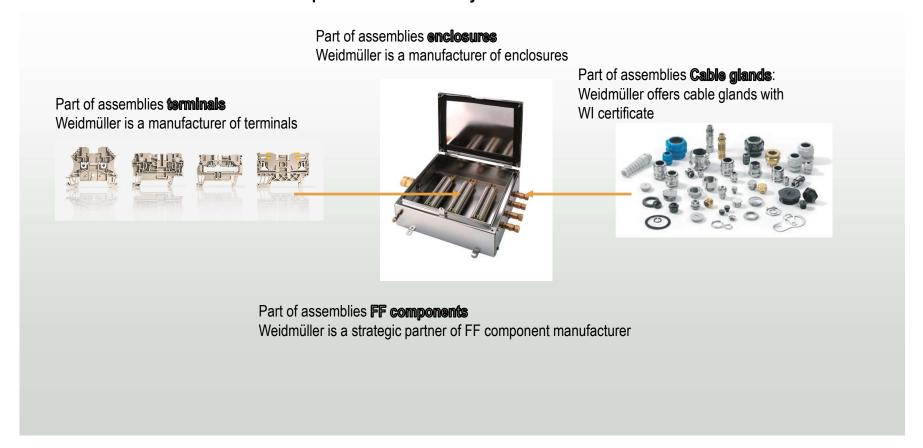
Weidmüller offers many **tools** to help you while preparing and processing enclosures. E.g. the DMS Manual ensures that the proper torque for DIN rails, gland plates and lid screws. Holes can be punched into the enclosures using the hydraulic sheet-metal hole puncher. The FleCaFix cable gland tool is for mounting and removing cable glands into these holes.

Enclosures & Cable Glands Page 62



# From a component manufacturer to a solution provider

# One shop stop strategy Complete solution made by one manufacturer



10/24/2017tt month 120etSentation title



Weidmüller's production of stainless steel enclosures

# **Highest level of manufacturing expertise**

- High quality Klippon® TB enclosures are manufactured in nine steps:
  - 1. Laser cutting
  - 2. Design
  - 3. Process-compatible welding method
  - 4. Attaching the inner-thread sockets
  - 5. Electropolishing
  - 6. Seals
  - 7. Mounting
  - 8. Quality Control
  - 9. Packaging
  - + Customised Production, if required









# 1. Laser Cutting

- The raw metal steel sheet is placed in position and is cut to form by a laser.
- The metal sheets are cut to the proper size by the laser in a fully automatic process with no mechanical factors influencing the cut.
- Each enclosure is laser engraved with its article number, product designation and unique order number to provide complete identification and product traceability during the entire production process.






# 2. Design

- The one-piece enclosure blank cut-out is then bent using a bending machine to form the familiar enclosure body.
- The entire bottom section of the enclosure is made from a single sheet cut-out piece, so the welding is kept to a minimum. This results in precise, flat seal surfaces



# 3. Process-compatible welding method

- Moveable corners and edges of the sheet are welded into a single unit in a fully automated process. They are fixed in place with a standardised clamping mechanism. An inert gas is used on both sides during the welding process to protect against corrosion.
- The sensitive sealing edges are welded manually.





# 4. Attaching the inner-thread sockets

- Unique welding process where the innerthread socket is welded permanently to the enclosure in just a tenth of a second.
- In contrast to conventional joints, the welded joint created by this process requires no additional sealing material. This reduces the influences that mechanical impact, excessive torque and vibrations can have on the seal of the inner-thread sockets.
- Laboratory tests confirm a leak-free connection is maintained with a pressure of more than 1000 kg ensuring performance even under the harshest conditions.



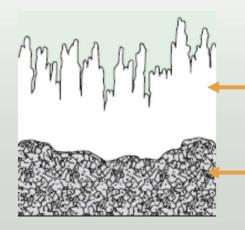




### 5. Electro polishing

 The Klippon® TB enclosure range is supplied as standard with an electropolished finish which increases corrosion resistance and reduces surface deposits and germs.





A cross-section of the enclosure surface **before** the electro-polishing: Germs and dust take hold easily on the rough enclosure surface which could lead to a higher risk of corrosion.

A cross-section of the enclosure surface **after** the electro-polishing: The electro-polishing process removes the spikes and thus smooths the surface. This reduces nucleation and significantly improves the corrosion resistance.

Enclosures & Cable Glands Page 70

#### 6. Seals

 Cutting of the lid and gland plate seals to shape in a flexible and precise process that uses a blade with a cutting speed of up to 1000 mm/s.





 A reliable seal ensures protection against external influences even at extreme temperatures. Thus the seal is one of the most important components of an enclosure. The seal must exhibit a high degree of resilience so that it can remain functional.
 Weidmüller's silicone gasket is the solution for all these requirements.

# 7. Mounting

 Assembly of other essential components, such as the lid, gland plates and earth stud.





Enclosures & Cable Glands Page 72

# 8. Quality control

#### Dimensional control

- The enclosure dimensions are tested (random samples) using a 3-D measuring arm. This permits errors to be clearly identified.



# 9. Packaging

 The enclosures are packed in a specially designed flexible cardboard box before they are shipped.





 Standardised protective inserts at all corners of the enclosure protect the enclosure perfectly and fit tightly in order to avoid any slippage during transportation.
 The cardboard box has been designed so that it can be reused even after cable glands have been attached to the enclosure.

#### **Customised Production**

- The enclosures can be customised according to specific customer requirements after production with following options:
  - Including holes and cut-outs
  - Fully assembled with add-on components such as cable glands, sealing plugs, pressure compensating elements or heavy-duty connectors
  - Fitted with a variety of internal components such as terminal blocks or electronic components







# Questions?!? Thanks for your attention...



Enclosures & Cable Glands Page 76